

CEILING SYSTEMS



ALUMINIUM STRIP CEILING (TYPE A & F)

ALUMINIUM STRIP CEILING TYPE A & F





Installation Guide

- Aluminium angle (edge trim) are first fixed to the required ceiling levels
- The hangers (seam) are then fixed to the ceiling slabs at 1200mm c.c.
- Omega / carrier are then attached to the hangers and aligned to the required ceiling level at 1200mm c.c
- The aluminium strip panels are then clipped to the omega.
- Ceiling is finished smooth ready.

Description

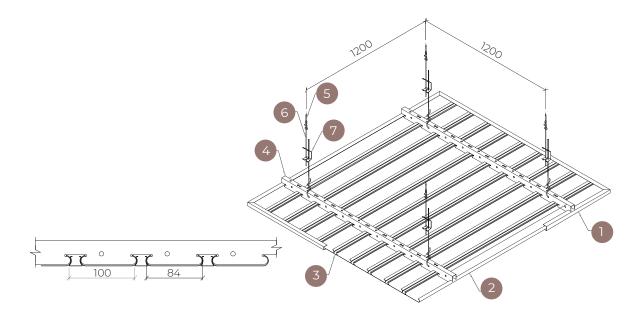
Metal Products Company offers aluminium pre painted strip ceilings in different colors and widths.

We manufacture these ceiling as per required length. This feature makes it ideal solution in many applications and designs.

Strip ceiling easily adapt to light fixtures, air conditioning vents and ventilation. These ceilings are durable for moisture resistant areas.



Aluminium Strip Ceiling A84

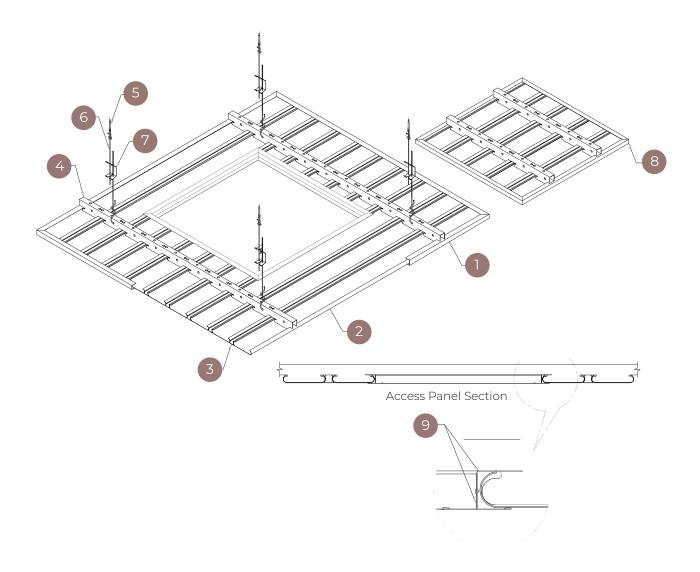


Item No.	Description		
1.	Alu Angle / Edge Trim		
2.	A84 Panel		
3.	Filler		
4.	Omega / Carrier		
5.	Ceiling Nail		
6.	Seam	Seam System	
7.	Double Spring Clips	- System	
8.	A84 Perforated Panel		

Item No.	Profile	De	tail
1.	Alu. Angle (Edge Trim)		9 15
2.	A84		84
3.	Filler		16
4.	Omega (Carrier)	المن عن عن المن المن المن المن المن المن المن الم	Fn 1 22
8.	A84 Perforated		84



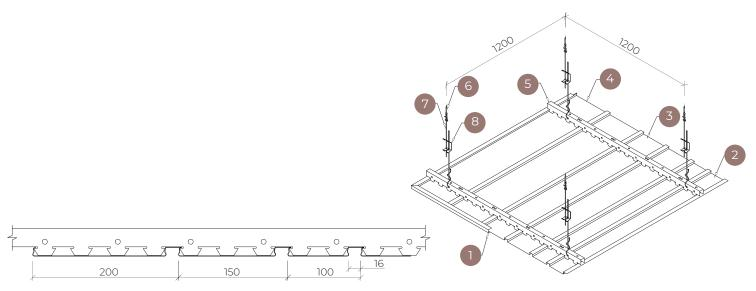
Aluminium Strip Ceiling A84 With Access Panel



Item No.	Description		
1.	Alu Angle / Edge Trim		
2.	A84 Panel		
3.	Filler		
4.	Omega / Carrier		
5.	Ceiling Nail		
6.	Seam	Seam System	
7.	Double Spring Clips	- System	
8.	A84 Access Panel		
9.	Alu Angle / Edge Trim		



Aluminium Strip Ceiling F

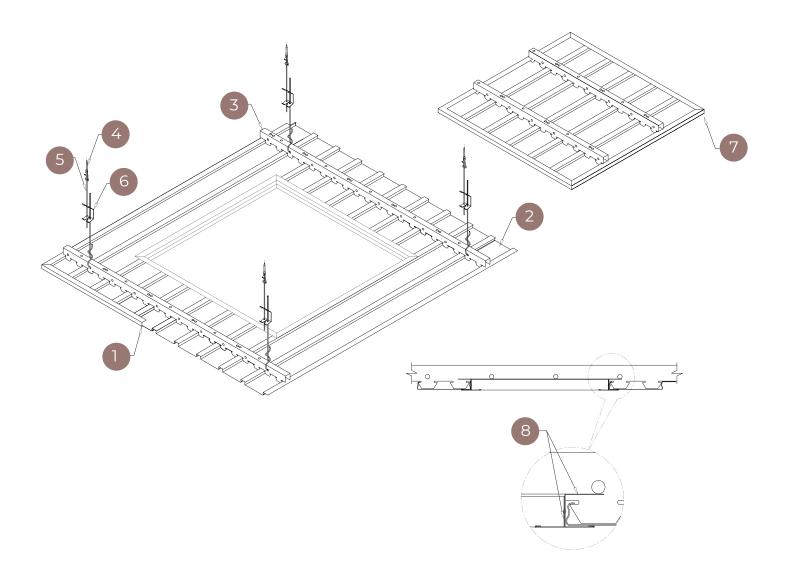


Item No.	Description	
1.	Alu. Angle / Edge Trim	
2.	F84 Panel	
3.	F134 Panel	
4.	F184 Panel	
5.	Omega / Carrier	
6.	Ceiling Nail	
7.	Seam	Seam System
8.	Double Spring Clips	System
9.	F Panel Perforated	

Item No.	Profile	Detail	
1.	Alu. Angle (Edge Trim)		91 15
2.	F84 Panel		_
3.	F134 Panel		84/134/184 16
4.	F184 Panel		* **
5.	Omega (Carrier)		7 22
9.	F84/134/184 Perforated Panel		84/134/184 16



Aluminium Strip Ceiling F With Access Panel



Item No.	Description	
1.	Alu. Angle / Edge Trim	
2.	F Panel	
3.	Omega / Carrier	
4.	Ceiling Nail	
5.	Seam	Seam System
6.	Double Spring Clips	Зузсетт
7.	F Access Panel	
8.	Alu. Angle / Edge Trim	



Characteristics

Thermal & Acoustic Insulation



- The needs of thermal can be achieved with the application of insulating materials.
- Perforated panels with sound absorbent felt can be used where acoustics properties are required.

Advantages



- Easy to install.
- Durability, these strips are provided with high quality paint finish.
- Flexible design options:
 MPC strips suitable for a great number
 of applications such as in hospitals,
 offices, shops,exhibition centers,
 airports, wet areas, etc. The strips
 provide an easy access at any point
 for instant maintenance of services
 installed above ceiling.

Fire Classifications



• The products are fire resistant and comply with the BS standard 476 part 7.

Services Integration



The System easily accommodates essential facilities such as:

- The modular light fittings and spotlights,
- Air diffusers of different shapes (linear, square or round),
- Security devices, water sprinkles and smoke detectors.

Storage And Handling



- Ceiling components must be stored in a dry clean location.
- Special care must be taken during handling to avoid damages.

Colour



• A wide range of colors of pre painted aluminum are available.

ALUMINIUM STRIP CEILING



Metal Product Company's quality system for production and development is ISO 9001, 14001, 45001 Certified.



Metal Product Company many years of experience of the optimal utilization of our steel production system. We place this know how at the disposal of the building trade both through our printed information materials and personal advice given to the major projects



P. O. Box 3973, Safat 13040, State of Kuwait, Tel.: +965 2473 1287 / 2473 1291 / 2473 7916, Fax: +965 2473 7932 Email: sales@mpckw.com / info@mpckw.com

www.mpckw.com

WALL SYSTEMS CLADDING SYSTEMS CEILING TILES & BOARDS